



Introduction

Within these pages, you will find a basic guide to the usage of the typeface Riter.

This typeface is especially prepared for the average office worker and his or her various everyday tasks. Today's office worker has many needs. There are so many mundane and repetitive tasks to complete. So many ordinary office signs and uses that must be addressed.

Science tells us that general fatigue comes from the brain overloaded with choice. How can we expect the average office worker to cope with the sheer number of typeface choices that ship with the technology of today? We simply cannot. That is precisely the problem that Riter solves. In your hands, you hold a guide to a typeface that is just ordinary enough for the professional office worker to use.

Parts and Accessories



The starter kit for Riter consists of three weights for usage as follows:

- 1. Basic Regular Weight
- 2. Basic Italic Weight
- 3. Black Weight

Each of these pieces of the starter kit aims to aide you in your search for producing original mediocrity. Later in the guide, you will see many samples of the glorious possibilities of this kit.

The following pages will reveal various diagrams of the parts included in the starter kit.

Parts: Basic Regular Weight Capitals

ABCDEFGHI JKLMNOPQRS TUVWXYZ

Riter's Manual * 3

Parts: Basic Regular Weight Minuscules

abcdefghi jklmnopqrs tuvwxyz

Riter's Manual * 5

Parts: Basic Regular Weight Accents

áàâäçèéëë
ìíîïñòóööö
ùúßûü

Parts: Italic Weight Capitals

ABCDEFGHI JKLMNOPQRS TUVWXYZ

Riter's Manual * 7

Parts: Italic Weight Minuscules

abcdefghi jklmnopqrs tuvwxyz

Parts: Black Weight Capitals

ABCDEFGHI JKLNOPQRS TUVWXYZ

Riter's Manual * 9

Parts: Black Weight Minuscules

abcdefghi jklmnopqrs tuvwxyz

Basic Usage

The basic use for Riter is simply writing. The basic weight of the typeface may be used quite readily out of the box for any sort of simple composition. Whether simple lines of text or full paragraphs, you will find that most anything is possible.

Amazingly few discotheques provide jukeboxes!

Riter's Manual * 11

30 pt

12 pt

6 pt

36 pt

Amazi	ingl	ly i	few	d	iscot	he	que	2 S	
provide jukeboxes!									

Amazingly few discotheques provide

juke	boxe	es!						
Λ .	. 1	۲.	.1.	. 1		• .1 .	. 1 .1	

Amazingly few discotheques provide jukeboxes!

Amazingly few discothegues provide jukeboxes!

Advanced Usage


The dedicated worker will find that beyond writing, there are a variety of everyday tasks that Riter is suited for helping you in your work. Among the next pages, we give a small taste of the many common applications in which one can utilize this kit.

How often is it that the office worker must print out a sign? Why, surely several times a week! This is one of the purposes that Riter Black can especially aide. Similarly, the Basic version of Riter can aide in the composition of an office-wide memo. The overall effect of the note is friendly, yet firm: just like you! If you have ever wondered what typeface can convey a sense of authority whilst maintaining the light tone of your message, look no further than this kit.

Riter's Manual * 13



Do not let your imagination stop at posters and memos. Riter is there to help you in every mundane capacity. You can create motivational posters for your team, business cards, folder labels, mailing labels, lunch labels, really, any kind of label. Give co-workers a heads up that that sandwich is **YOURS!** Riter keeps it all passive, no aggression, perfect for the anonymous (or not so anonymous) note. Put down Comic Sans for that "Out of Order", toilet, and pick up Riter!




Please


Don't eat my sandwiches! I don't eat yours!

Thank You

Riter's Manual * 15









Safety and Hazards

Speaking of safety, there are a few things to be aware of when using this typeface kit. Typography can be extremely dangerous in the hands of an amateur. Always follow instructions carefully, and if you have any trouble, do not hesitate to contact the manufacturer.

Take care when handling heavy weights

Too small

Much better

Riter's Manual * 19

Watch out for sharp corners and angles

711

Crowding creates fire hazards

Toodose

Gaps make it easy for someone to get lost

Keep your kit organized

Don't MIX

Too far!

...And above all else,

Stop and think!



Riter's Manual * 21

Credits and Thanks

This typeface is still in development, but it has come a long, long way from where it started. Any improvements and learning would not have been possible without the help, guidance and support of these people:

James Edmonson Frank Grießhammer Tânia Raposo Rob Saunders

Many thanks are also due to the slew of workshop teachers that spent their weekends teaching, workshop TAs, and to my fellow classmates of the Type at Cooper West 2016 program for their moral support and general rabble-rousing-and-fun-loving nature.